

IOL PORTFOLIO Intraocular Solutions Overview



HYDROPHOBIC GFY IOLS



Service and support throughout your cataract surgery pathway.

BVI has grown to be a highly regarded ophthalmic device manufacturer offering a broad portfolio of products, including monofocal and premium Intraocular Lenses (IOLs), a full range of ophthalmic single use consumables, surgical fluids, phaco systems and custom procedure packs. BVI provides innovative and high quality products that perform consistently and predictably for surgeons across the globe.

For over three decades we have been leading the way in the design and development of IOLs, and we continue to prioritize three key areas:

· Striving to offer high-performance optical solutions. · Meeting the strictest requirements for medical device directives and regulations. · Focusing to improve the quality of sight and therefore, the quality of life.

Unburdened by legacy or bureaucracy, we have developed our strategy around a simple concept — taking pride in delivering innovative solutions for our physicians and patients, based on their needs.

We trust and empower our associates to make decisions and solve problems because collaboration drives us. Valuing agility, simplicity, and transparency, we stay committed to listening to our customers, delivering for our patients, and keeping the future in focus.

Product families

GFY HYDROPHOBIC MATERIAL
PREMIUM TRIFOCAL - FINE TECHNOLOGY
FINEVISION HP TORC FINEVISION HP TEIFOCAL OPTIC
PREMIUM MONOFOCAL - ISOFOCAL TECHNOLOGY
ISOPURE Utcompromised. Extended. Simplified.
MONOFOCAL TORIC
PODEYE TORIC
MONOFOCAL
MICROPURE 12.3 MICROPURE DONOFOCAL OFTIC PODEYE
INJECTION SYSTEM
12.3 Premium Medicel Accuject / Viscoject
MICRO Platform POD Platform
Note :

The intraocular lenses are not FDA approved. Please check the lens availability with your sales representative.

The ISOPURE 123 and MICROPURE 123 lenses are delivered preloaded in a cartridge, which is simply clipped to the Single-Use Injector 1.2.3. Premium. If you need Single-Use Injector 1.2.3. Premium, please check the availability of the products on your market with your sales representative.

Diopter Range Overview¹

Optic	Material		
		-10D	-1D 0D
TRIFOCAL TORIC	HYDROPHOBIC		
TRIFOCAL	HYDROPHOBIC		
PREMIUM MONOFOCAL	HYDROPHOBIC		
MONOFOCAL TORIC	HYDROPHOBIC		
MONOFOCAL	HYDROPHOBIC	MICROP	PODEYE
MONOPOCAL	mokornobic	MICKOP	MICROPI

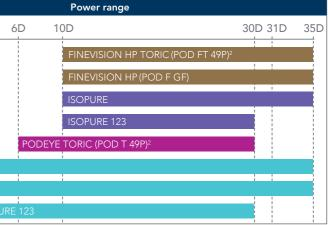
¹ Refer to our website for updates |² Cylinder power: 1.00 - 1.50 - 2.25 - 3.00 - 3.75 - 4.50 - 5.25 - 6.00D | Please check the lens availability with your sales representative

Injection Systems



³ Only Accuject 1.8 Please check the lens availability with your sales representative







Model	Injection system				
	Viscoject Bio 1.8 Accuject 1.8	Accuject 2.0	Accuject 2.1	Accuject 2.2	123 Premium
POD FT 49P			≤ 35D	≤ 35D	
POD F GF		≤ 24.5 D	≤ 35D	≤ 35D	
ISOPURE	≤ 24.5 D ³	≤ 35D	≤ 35D	≤ 35D	
ISOPURE 123					
POD T 49P			≤ 30D	≤ 30D	
PODEYE		≤ 24.5 D	≤ 35D	≤ 35D	
MICROPURE	≤ 24.5 D ³	≤ 35D	≤ 35D	≤ 35D	
MICROPURE 123					





TRIFOCAL TORIC



Trifocal Toric Hydrophobic

FINEVISION HP

TRIFOCAL OPTIC

Model		POD FT 49P							
Material		GFY Hydrophobic Acrylic ¹							
Overall diameter					11.4	0mm			
Optic diameter		6.00mm							
Optic	Biconvex Aspheric Toric Trifocal								
Haptic design		POD (Double C-loop) with Ridgetech® & Posterior Angulated Haptic							
Filtration		UV & Blue Light							
Refractive index		1.53							
Abbe number		42							
Additional power (IOL plane)		+1.75D & +3.50D							
Injection system				M	edicel Acc	uject 2.1/2.2	2		
Spherical power ⁴				+10	0D to +35	D (0.5D step	os)		
Cylinder power (IOL plane) ⁴		1	.00 - 1.50	- 2.2	25 - 3.00 -	3.75 - 4.50	- 5.25 - 6.00	D	
Suggested A constant ²						Inte	erferometry	7	
		Hoffer Q:	pACD				5.85		
		Hollada	y 1: Sf				2.06		
		Barr	ett: LF				2.09		
		SR	RK/T: A				119.40		
		Haigis³: a0;	a1; a2			1.	70; 0.4; 0.1	-	
	POD FT 49P 1.0	POD FT 49P 1.5	POD FT 49P 2.25		POD FT 49P 3.0	POD FT 49P 3.75	POD FT 49P 4.5	POD FT 49P 5.25	POD FT 49P 6.0
Cylinder power at IOL plane	1.00D	1.50D	2.25D		3.00D	3.75D	4.50D	5.25D	6.00D
Cylinder power at corneal plane ⁵	0.68D	1.03D	1.55D		2.06D	2.57D	3.08D	3.60D	4.11D

¹ The BVI GFY[®] is patented since 2010. Patent number: EP1830898. |² Values estimated only: surgeons are recommended to personalize their A-constant based on their surgical techniques and equipment, experience with the lens model and postoperative results. | ³ Not optimized. | ⁴ Please check the availability of spherical and cylinder powers with your sales representative. | ⁵ Savini G., J Cataract Refract Surg 2013; 39:1900–1903.

> TORIC CALCULATOR: WWW.PHYSIOLTORIC.EU - SEE P. 30

TORIC CALCULATOR: WWW.PHYSIOLTORIC.EU - SEE P. 30

> 11.40mm OVERALL

DIAMETER

6.00mm

OPTIC

DIAMETER








Trifocal

Π

TRIFOCAL



IOL)

GFY

Trifocal Hydrophobic

11.40mm OVERALL

DIAMETER

6.00mm OPTIC DIAMETER

CONVOLUTED & APODIZED DESIGN ASPHERIC SURFACE

> ANTERIOR DIFFRACTIVE SURFACE

• BVI

FINEVISION by BVI

¹ The BVI GFY[®] is patented since 2010. Patent number: EP1830898. |² Values estimated only: surgeons are recommended to personalize their A-constant based on their surgical techniques and equipment, experience with the lens model and postoperative results. | ³ Not optimized. | ⁴ Please check the availability of spherical powers with your sales representative.

FINEVISION HP

TRIFOCAL OPTIC

Model	POD F GF				
Material	GFY Hydrophobic Acrylic ¹				
Overall diameter		11.40mm			
Optic diameter		6.00mm			
Optic	Biconvex Aspheric Trifocal				
Haptic design	POD (Double C-loop) with Ridgetech® & Posterior Angulated Haptic				
Filtration	UV & Blue Light				
Refractive index	1.53				
Abbe number	42				
Additional power (IOL plane)	+1.75D & +3.50D				
Injection system	Medicel Accuject 2.0 up to 24.5D Medicel Accuject 2.1/2.2 up to 35D				
Spherical power ⁴		+10D to +35D (0.5D steps)			
Suggested A constant ²		Interferometry			
-	Hoffer Q: pACD	5.85			
-	Holladay 1: Sf	2.06			
-	Barrett: LF	2.09			
-	SRK/T: A	119.40			
	Haigis³: a0; a1; a2	1.70; 0.4; 0.1			



GFY



Premium Monofocal

PREMIUM MONOFOCA



Preloaded Premium Monofocal Hydrophobic

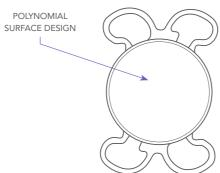
ISOPURE



Uncompromised. Extended. Simplified.

Model		
Material		GF
Overall diameter		1) 2
Optic diameter		1
Optic		Po
Haptic design	MICRO (closed	loop
Filtration		
Refractive index		
Abbe number		
Injection system	SINC	GLE-U
Spherical power ⁴	+10D to +30D	0.5 (0.5
Suggested A constant ²		
	Hoffer Q: pACD	
	Holladay 1: Sf	
	Barrett: LF	
	SRK/T: A	
	Haigis³: a0; a1; a2	
Overall diameter	10D to 2	4.5D
Optic diameter	10D to	24.5
Injection system	Medicel Accuject 1.8	up to
Spherical power ⁴	+10D to +3	0D (0

¹ The BVI GFY[®] is patented since 2010. Patent number: EP1830898. |² Values estimated only: surgeons are recommended to personalize their A-constant based on their surgical techniques and equipment, experience with the lens model and postoperative results. |³ Not optimized. |⁴ Please check the availability of spherical powers with your sales representative.







ISOPURE 123

GFY Hydrophobic Acrylic¹

10D to 24.5D: 11.00mm 25D to 30D: 10.75mm

10D to 24.5D: 6.00mm 25D to 30D: 5.75mm

olynomial Surface Design

quadripode) & Posterior Angulated Haptic

UV & Blue Light

1.53

42

USE INJECTOR 1.2.3 PREMIUM

5D steps) Cartridge with PRS® technology

Interferometry
5.85
2.06
2.09
119.40
1.70; 0.4; 0.1

ISOPURE

D: 11.00mm - 25D to 35D: 10.75mm

5D: 6.00mm - 25D to 35D: 5.75mm

to 24.5D - Medicel Accuject 2.0/2.1/2.2 up to 35D

(0.5D steps) - +31D to +35D (1D steps)



Monofocal Toric

MONOFOCAL TORIC



Monofocal Toric Hydrophobic

TORIC CALCULATOR:

11.40mm OVERALL DIAMETER

6.00mm OPTIC DIAMETER PODEYE TORIC MONOFOCAL OPTIC

GFY

Model	PODEYE TORIC								
Material		GFY Hydrophobic Acrylic ¹							
Overall diameter		11.40mm							
Optic diameter		6.00mm							
Optic		Biconvex Aspheric Toric Monofocal							
Haptic design		POD (Double-C-loop) haptic design & Posterior Angulated Haptic							
Filtration		UV & Blue Light							
Refractive index		1.53							
Abbe number		42							
Injection system		Medicel Accuject 2.1 / 2.2							
Spherical power ⁴				-	+6D to +30D) (0.5D steps	;)		
Cylinder power (IOL plane) ⁴		1	.00 - 1.5	50 - 2	2.25 - 3.00 -	3.75 - 4.50 -	5.25 - 6.001	D	
Suggested A constant ²						Inte	rferometry		
		Hoffer Q:	pACD				5.85		
		Hollada	y 1: Sf				2.06		
	Barrett: LF						2.09		
		SR	K/T: A				119.40		
		Haigis³: a0;	a1; a2			1.7	70; 0.4; 0.1		
	PODEYE TORIC 1.0	PODEYE TORIC 1.5	PODE		PODEYE TORIC 3.0	PODEYE TORIC 3.75	PODEYE TORIC 4.5	PODEYE TORIC 5.25	PODEYE TORIC 6.0
Cylinder power at IOL plane	1.00D	1.50D	2.25	C	3.00D	3.75D	4.50D	5.25D	6.00D
Cylinder power at corneal plane ⁵	0.68D	1.03D	1.55	D	2.06D	2.57D	3.08D	3.60D	4.11D

¹ The BVI GFY® is patented since 2010. Patent number: EP1830898. |² Values estimated only: surgeons are recommended to personalize their A-constant based on their surgical techniques and equipment, experience with the lens model and postoperative results. | ³ Not optimized. | ⁴ Please check the availability of spherical and cylinder powers with your sales representative. |⁵ Savini G., J Cataract Refract Surg 2013; 39:1900-1903.

> TORIC CALCULATOR: WWW.PHYSIOLTORIC.EU - SEE P. 30





Monofocal

MONOFOCAL



Preloaded Monofocal Hydrophobic

MICROPURE



Model GFY Material **Overall diameter** Optic diameter Optic Bico Haptic design MICRO (closed loop Filtration Refractive index Abbe number SINGLE-U Injection system 0D to +9D (1D Spherical power⁴ Cartr Suggested A constant² Hoffer Q: pACD Holladay 1: Sf Barrett: LF SRK/T: A Haigis³: a0; a1; a2

¹ The BVI GFY[®] is patented since 2010. Patent number: EP1830898. |² Values estimated only: surgeons are recommended to personalize their A-constant based on their surgical techniques and equipment, experience with the lens model and postoperative results. |³ Not optimized. |⁴ Please check the availability of spherical powers with your sales representative.





MICROPURE 123

FY Hydrophobic Acrylic ¹
0D to 24.5D: 11.00mm 25D to 30D: 10.75mm
0D to 24.5D: 6.00mm 25D to 30D: 5.75mm
onvex Aspheric Monofocal
quadripode) & Posterior Angulated Haptic
UV & Blue Light
1.53
42
USE INJECTOR 1.2.3 PREMIUM
) steps) & +10D to +30D (0.5D steps) tridge with PRS technology
Interferometry
5.85
2.06
2.09
119.40
1.70; 0.4; 0.1



Monofocal Hydrophobic

MICROPURE MONOFOCAL OPTIC

Model		MICROPURE		
Material		GFY Hydrophobic Acrylic ¹		
Overall diameter		-10D to 24.5D: 11.00mm 25D to 35D: 10.75mm		
Optic diameter	-10D to 24.5D: 6.00mm 25D to 35D: 5.75mm			
Optic	Biconvex Aspheric Monofocal			
Haptic design	MICRO (closed loop quadripode) & Posterior Angulated Haptic			
Filtration	UV & Blue Light			
Refractive index		1.53		
Abbe number	42			
njection system		Medicel Accuject 1.8 up to 24.5D dicel Accuject 2.0/2.1/2.2 up to 35D		
Spherical power ⁴		-10D to +9D (1D steps) +10D to +30D (0.5D steps) +31D to +35D (1D steps)		
Suggested A constant ²		Interferometry		
	Hoffer Q: pACD	5.85		
	Holladay 1: Sf	2.06		
	Barrett: LF	2.09		
	SRK/T: A	119.40		
	Haigis ³ : a0; a1; a2	1.70; 0.4; 0.1		

GFY

¹ The BVI GFY[®] is patented since 2010. Patent number: EP1830898. |² Values estimated only: surgeons are recommended to personalize their A-constant based on their surgical techniques and equipment, experience with the lens model and postoperative results. | ³ Not optimized. | ⁴ Please check the availability of spherical powers with your sales representative.





Monofocal Hydrophobic

11.40mm OVERALL DIAMETER

6.00mm OPTIC DIAMETER

PODEYE GFY MONOFOCAL OPTIC

Model		PODEYE				
Material		GFY Hydrophobic Acrylic ¹				
Overall diameter		11.40mm				
Optic diameter		6.00mm				
Optic		Biconvex Aspheric Monofocal				
Haptic design	POD (Double-C-I	POD (Double-C-loop) haptic design & Posterior Angulated Haptic				
Filtration		UV & Blue Light				
Refractive index		1.53				
Abbe number		42				
Injection system		Medicel Accuject 2.0 up to 24.5D Medicel Accuject 2.1/2.2 up to 35D				
Spherical power ⁴	0D	+10D to +30D (0.5D steps) 0D to +9D & +31D to +35D (1D steps)				
Suggested A constant ²		Interferometry				
	Hoffer Q: pACD	5.85				
	Holladay 1: Sf	2.06				
	Barrett: LF	2.09				
	SRK/T: A	119.40				
	Haigis³: a0; a1; a2	1.70; 0.4; 0.1				

¹ The BVI GFY[®] is patented since 2010. Patent number: EP1830898. |² Values estimated only: surgeons are recommended to personalize their A-constant based on their surgical techniques and equipment, experience with the lens model and postoperative results. | ³ Not optimized. | ⁴ Please check the availability of spherical powers with your sales representative.



ъ	\sim		E \	YΕ
	ີ	1 .		IГ



Toric Calculator www.physioltoric.eu

Online Toric Calculator with Abulafia-Koch regression formula

How to achieve the most accurate correction for your astigmatic patients?

Our goal is to assist surgeons with precise and reliable IOL calculations. The new calculation method informs physicians about the appropriate toric IOL model and as such improves toric outcomes in astigmastic patients.

What are the new features?

- the Standard K method is still possible.
- 2 HELP-button at each bloc that will help you understand and fill in each parameter.
- **3** Predictive patient-specific effective lens position (ELP) The calculator still offers the possibility to use the Standard K calculation method as with the previous version.



www.physioltoric.eu



1 Abulafia-Koch regression Formula, which reportedly theoretically accounts for posterior corneal astigmatism. This calculation method uses the standard keratometry measurements (anterior K values) and estimates the total corneal astigmatism based on the Abulafia-Koch regression Formula to improve the prediction of postoperative astigmatic outcome. Calculation using

THE FUTURE IN FOCUS

IOL PORTFOLIO Intraocular Solutions Overview

Contact Information: www.bvimedical.com/customer-support/



BVI and all other trademarks (unless noted otherwise) are property of BVI. BVI ©2023

1717352-01